



www.fiat.ee



THE NEW TIPO. YOU DON'T NEED MUCH TO GET A LOT.



Until now, if you wanted to have more, you had to give more. But the new Tipo changes all that, and rewrites the rules of logic, because it gives you a lot, without asking for anything more in return. Unbelievable? That's what you'll think when you see how much it has to offer.


Such as generous levels of comfort, functional technology with everything you need, and rugged, reliable engines. At last, you really don't need much to get what you want. Not with the new Tipo anyway.





Streamlined contours offset the solid appearance of this compact saloon, and details like the Fiat badge on the grille, the purposeful styling of the front end, and the wrap-around bumpers, strike a perfect balance between elegance and robustness.






TIPO - INTERIOR WITH BLACK AND GREY INTEGRATED§ FABRIC UPHOLSTERY.



POP / EASY - INTERIOR WITH TEXTURED, TWO-TONE, DARK GREY FABRIC UPHOLSTERY.



All the comfort you need in just 4.54 metres of length. The new Tipo brings you class-leading habitability,


with five comfortable, supportive seats, five upholstery options to choose from, and a wealth of storage

POP / EASY - INTERIOR WITH TEXTURED, TWO-TONE, GREY FABRIC UPHOLSTERY.



LOUNGE - INTERIOR WITH ELECTRO-WELDED, GREY-MIX FABRIC UPHOLSTERY.





Front armrest with storage compartment.



Central rear armrest with storage compartment and cup-holders.

compartments for stowing everything you need when you're on the road. The ergonomics are first-class too, with all the controls right where you need them, and the option of an auto box for an even smoother drive.





The wide-aperture boot gives you easy access when you're loading and unloading.





With generous levels of safety equipment, including 6 airbags, ABS and an ESC system with ASR/MSR, HBA and Hill Holder, the new Tipo gives you complete peace of mind. It also features Cruise Control, so when the road conditions are right, just set the speed you want and relax. And when you get to where you're going, parking sensors give you a helping hand with manoeuvres. There's an array of

and the dusk sensor, which switches on your headlights when the daylight starts to fade. Everything is designed to add comfort to every trip.







TIPO Black and grey integrated fabric



POP / EASY DARK GREY Textured two-tone dark grey fabric



POP / EASY GREY Textured two-tone grey fabric



LOUNGE GREY Electro-welded grey-mix fabric



LOUNGE BEIGE Electro-welded beige-mix fabric



15" wheel caps



16" wheel caps



Alloy wheels 16"



Alloy wheels 17" diamond-cut





249 GELATO WHITE PASTEL



695 **COLOSSEO GREY** METALLIC



444 MAGNETIC BRONZE



716 AMORE RED METALLIC



612 MAESTRO GREY METALLIC



718 CINEMA BLACK METALLIC



CANALGRANDE BLUE METALLIC

ENGINE	1.4 petrol 95 HP Euro 6	1.6 petrol 110 HP Euro 6 automatic	1.3 MultiJet 95 HP Euro 5+	1.3 MultiJet 95 CV Euro 6	1.6 MultiJet 120 CV Euro 6
No. of cylinders, layout	4	4	4	4	4
Bore x stroke (mm)	72 x 84	77 x 85.8	69.6 x 82.0	69.6 x 82.0	79.5 x 80.5
Displacement (cm³)	1368	1598	1248	1248	1598
Compression ratio	11 ± 0.2	11.0 ± 0.15	16.8 (+0.2/-0.4)	16.8 (+0.2/-0.4)	16.5 ± 0.4
Max. power: kW (HP-EC§) at rpm	70 (95) @ 6000	81 (110) @ 5500	70 (95) @ 4000	70 (95) @ 3750	88 (120) @ 3750
Max. torque: Nm (kgm-EC§) at rpm	127 @ 4500	152 @ 4500	200 @ 1500	200 @ 1500	320 @ 1750
Emissions standard	Euro 6	Euro 6	Euro 5+	Euro 6	Euro 6
Fuel system	Petrol	Petrol	Diesel	Diesel	Diesel
TRANSMISSION					
Drive	Front	Front	Front	Front	Front
Gearbox	6-speed	6-speed automatic	5-speed	6-speed	6-speed
STEERING	· ·	·	·	·	
Steering box	column-type electric power steering (EPS)	column-type electric power steering (EPS)	column-type electric power steering (EPS)	column-type electric power steering (EPS)	column-type electric power steering (EPS)
Kerb-to-kerb turning circle (m)	10.93	10.93	10.93	10.93	10.93
BRAKES			70		
Front: mm	Disc: Ø284 x 22	Disc: Ø284 x 22			
Rear: mm	Drum: Ø228 x 40	Drum: Ø251 x 10			
SUSPENSION					1007 700 - 100
Front	MacPherson / Ammortizzatore telescopico	MacPherson / Ammortizzatore telescopico	MacPherson/Telescopic shock absorber	MacPherson/Telescopic shock absorber	MacPherson/Telescopic shock absorber
Rear	MacPherson/Telescopic shock absorber	MacPherson/Telescopic shock absorber	Torsion beam/Telescopic shock absorber	Torsion beam/Telescopic shock absorber	Torsion beam/Telescopic shock absorber
EXTERNAL DIMENSIONS					
Wheelbase (mm)	2636	2636	2636	2636	2636
Length (mm)	4532	4532	4532	4532	4532
Height (mm)	1497	1497	1497	1497	1497
Front/rear track (mm)	1542/1543	1542/1543	1542/1543	1542/1543	1542/1543
Width (mm)	1792	1792	1792	1792	1792
Luggage capacity (dm³)	520	520	520	520	520
Front/rear overhang (mm)	893/1003	893/1003	893/1003	893/1003	893/1003
WHEELS					
Tyres	205/55 R16	205/55 R16	205/55 R16	205/55 R16	225/45 R17
WEIGHTS-CAPACITIES					
DIN kerb weight (kg)	1225	1280	1280	1280	1345
Weight (standard A§)	1150	1205	1205	1205	1270
Max towable weight (kg)	1200	800	1200	1200	1200
Payload	500	500	500	500	500
Fuel tank (litres)	45	45	45	45	45
PERFORMANCE					
Top speed (km/h)	185	192	183	180	199
Acceleration (1 person + 30 kg) 0-100 km/h (s§)	11.5	11.2	11.5	11.7	9.7
FUEL CONSUMPTION (Directive 2004/3/EC)					
Urban (I/100 km)	7.7	8.5	5.4	5.2 (4.3)	5.2
Extra-urban (I/100 km)	4.6	5	3.5	3.5 (3.4)	3.6
Combined (I/100 km)	5.7	6.3	4.2	4.1 (3.7eco)	4.2
CO ₂ emissions, combined (g/km)	133	146	110	108 (98 eco)	110

LINE AND STYLE	TIPO	POP	EASY	LOUNGE
Chromed door handles				-
Body-coloured bumpers				
Body-colour door mirrors				
Chrome grille		-		
Chrome trim on boot and side windows		-		
16" steel wheels (205/55 R16)				-
16" alloy wheels (205/55 R16)		-		-
17" alloy wheels (225/45 R17)			- 1	1/2
COMFORT AND FUNCTIONALITY				- / 1
Electric power steering				
Manual air conditioning			-	-
Automatic air conditioning				
Heated, electrically adjustable door mirrors		(C)		
Electric front and rear windows				
Trip Computer				-
Height- and rake-adjustable steering wheel				-
Door locking/unlocking remote control				
"Follow me Home" headlights				-
Steering-wheel-mounted audio controls		-		-
Spare wheel		• •		
Height-adjustable front seat belts				
Front mats		■ * * * * * * * * * * * * * * * * * * *		-
Height-adjustable driver's seat				-
Third head-restraint				
Front armrest		•		
Cruise control		-		
Leather steering wheel		-		
Parking sensors		-		
TFT instrument panel display		0 2 -	-	
40/60 split rear seats		-		
Dusk sensor				
Rain sensor				
Electrochromic rear-view mirror		- 1		
Front seat lumbar adjustment		-	-	
Rear head-restraints		-		

SAFETY	TIPO	POP	EASY	LOUNGE
Anti-lock braking system (ABS)				-
Electronic brake force distribution (EBD)			-	-
Electric power steering (BAS§)				
Electronic stability programme (ESP)			-	
Traction control (TCT)			-	
Engine drag torque control (MSR)				
Electronic rollover mitigation (ERM)				
Dynamic Steering Torque (DST)			-	
Tyre Pressure Monitoring System (TPMS)				
Hill Holder				
Driver and passenger airbags				
Side airbags		-		
Curtain airbag		-		
Fire Prevention System (FPS)				
ISOFIX child-seat anchor points				
Daytime running lights				
Immobiliser		-		
Front fog lights with cornering function		-		
AUDIO/TELEMATICS		8		
Uconnect™ VP1 MP3 player/radio				
Uconnect™ VP2 MP3 player/radio and 5" touchscreen		-		
Bluetooth® connectivity				
Sat nav		-	-	
USB and AUX-IN sockets		-		
4 speakers (160 W)		I	- 1	- 10
6 speakers (220 W)				

■ Di serie O Optional - Not available